

Application Note

FLASH_Code (FLASH10MUD32-A)

Arm and Keil are registered trademarks of Arm Limited (or its subsidiaries) in the US and/or elsewhere.

All other company names, product names, and service names mentioned herein may be trademarks of their respective companies.



Table of Contents

Table of Contents	2
1. Preface	3
2. Technical Term	3
3. Reference Document	3
4. Target Sample Program	4
5. Configuration Diagram	4
6. Sample Program:FLASH_Code	5
6.1. Outlines of Operation	5
6.2. Function to Use	5
6.3. Interrupt to Use	5
6.4. Configuration	6
6.5. Example of Terminal Emulator Output	6
6.5.1. Normal Operation	6
6.5.2. Case of Erasing Error Occurrence	6
6.5.3. Case of Writing Error Occurrence	6
7. Activity diagram	7
7.1. main	7
7.2. Copy_Routine	10
7.3. copy_user_program	10
7.4. rewrite_user_program	11
7.5. variable_initalize	12
7.6. driver_initialize	13
7.7. driver_finalize	14
7.8. application_initialize	15
7.9. application_finalize	16
7.10. Interrupt	17
8. Revision History	19
RESTRICTIONS ON PRODUCT USE	20



1. Preface

This application note describes sample software for the Code Flash area rewriting function using the flash driver.

This document helps the user check operation of a product under development and develop its program.

2. Technical Term

Term/Abbreviation	Definition
BSP	Board Support Package
CG	Clock Control and Operation Mode
FLASH	Flash Memory
Timer	T32A:32-bit Timer Event Counter
UART	Universal Asynchronous Receiver Transmitter

3. Reference Document

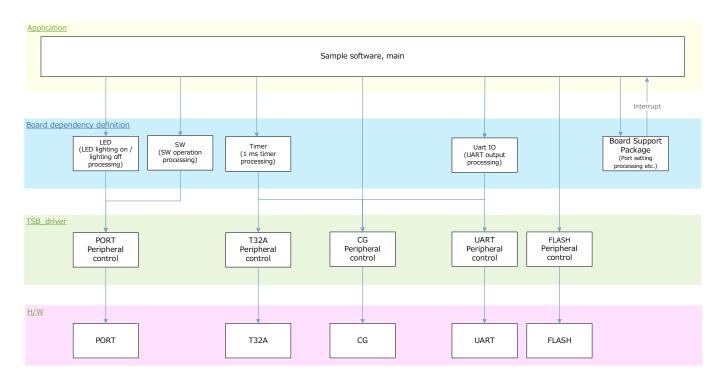
Document	Notes
Data sheet	Refer to the data sheet of MCU to be used.
Reference manual	Refer to the reference manual of each IP to be used.
Application note MCU User Guide	Refer to the MCU user guide to be used.



4. Target Sample Program

Sample Program	Outline
FLASH_Code	Sample program of FLASH_Code function

5. Configuration Diagram





6. Sample Program:FLASH_Code

This is sample software that swaps CODE area A and CODE area B each time BSP PSW 1 is pressed and executes CODE_area_A.

6.1. Outlines of Operation

Execute the processing of CODE area A.

- (1) When BSP_PSW_1 is pressed, BSP_LED_1 and BSP_LED_3 blink at a 1 second cycle, and BSP_LED_2 and BSP_LED_4 will turn off.
- (2) Save CODE area A to RAM A and CODE area B to RAM B, and erase the data in the CODE area.
- (3) Write the contents of RAM B to CODE area A and the contents of RAM A to CODE area B.
- (4) The processing of CODE area B is executed, turn off BSP_LED_1 and BSP_LED_3, and blinking BSP LED 2 and BSP LED 4 at a 1-second cycle.

6.2. Function to Use

The functions to use are as follows:

For the Port assignment of each BSP channel, refer to the MCU user guide.

IP	Channel	Objective
PORT(Push-Switch)	BSP_PSW_1	Event trigger
T32A	BSP_T32A_TIMER_1	Interval timer
PORT(LED)	BSP_LED_1	For operation check
	BSP_LED_2	For operation check
	BSP_LED_3	For operation check
	BSP_LED_4	For operation check
UART	BSP_UART _1	For terminal emulator communication (Outputs log)

6.3. Interrupt to Use

Interrupt	Outlines
*1	UART ch0 Receive interrupt for terminal emulator
*2	UART ch0 Transmission interrupt for terminal emulator
*3	UART ch0 Error interrupt for terminal emulator
INTT32A00A	T32A Timer A
	Timer counter increment every 1ms for switch and display update

For SBK-M4KN/SBK-M4KN10, "INTSC0RX", for AdBun-M3HQF10/AdBun-M3HQA, "INTUARTORX"

© 2023-2024 2024-07-16 5 / 20 **Rev 1.1**

For SBK-M4KN/SBK-M4KN10, "INTSC0TX", for AdBun-M3HQF10/AdBun-M3HQA, "INTUARTOTX"

^{*3} For SBK-M4KN/SBK-M4KN10, "INTSC0ERR", for AdBun-M3HQF10/AdBun-M3HQA, "INTUARTOERR"



6.4. Configuration

"main.c" configuration setting.

Configuration	Current Value	Description
CODE_area_A	Code Flash Block1	-
CODE_area_B	Code Flash Block2	-
CODE_area_size	0x1000	Code Flash size used (secured) in CODE_area_A and CODE_area_B processing
RAM_A	-	Backup RAM in CODE_area_A
RAM_B	-	Backup RAM in CODE_area_B
Cycle A	0.5Hz(2000ms)	BSP_LED_1 blinking cycle
Duty A	50%	Bot _EEB_1 billiking cycle
Cycle B	0.5Hz(2000ms)	BSP LED 2 blinking cycle
Duty B	50%	Doi _EED_2 billiking cycle
Cycle C	0.5Hz(2000ms)	BSP LED 3 blinking cycle
Duty C	50%	DOI _LLD_0 billiking by sid
Cycle D	0.5Hz(2000ms)	BSP_LED_4 blinking cycle
Duty D	50%	DOI _EED_+ Dilliking by Sid

6.5. Example of Terminal Emulator Output

6.5.1. Normal Operation

Excecute Program A Please Press the S4

RAM trasferring.

Rewriting.

Finished.

Excecute Program B

Please Press the S4

6.5.2. Case of Erasing Error Occurrence

Excecute Program A Please Press the S4

RAM trasferring.

Erasing.

Erasing Error!!

Excecute Program A

Please Press the S4

6.5.3. Case of Writing Error Occurrence

Excecute Program A Please Press the S4

RAM trasferring.

Erasing.

Rewriting

Writing Error!!

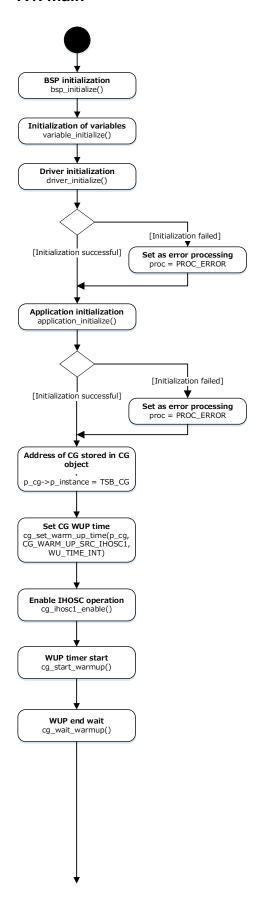
Excecute Program A

Please Press the S4

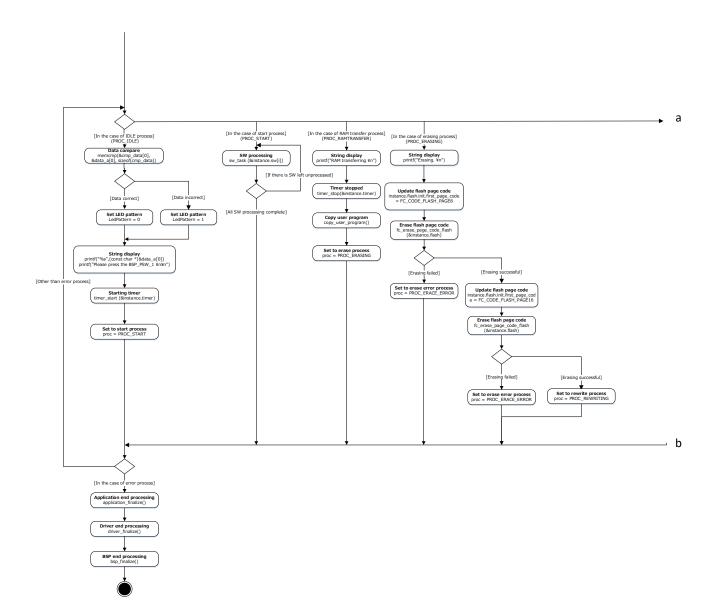


7. Activity diagram

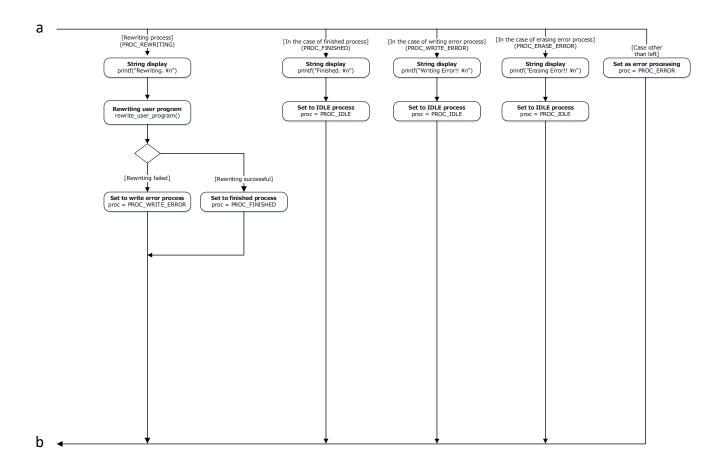
7.1. main





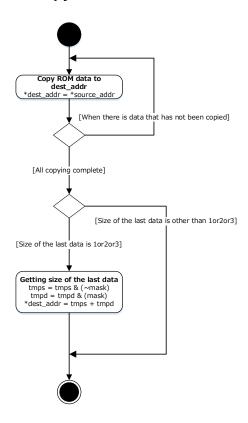




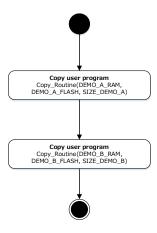




7.2. Copy_Routine

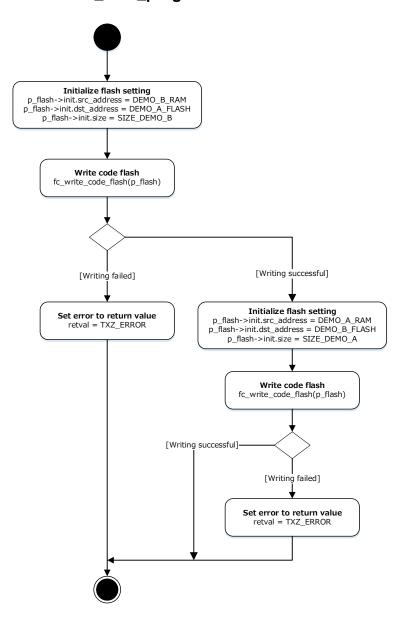


7.3. copy_user_program



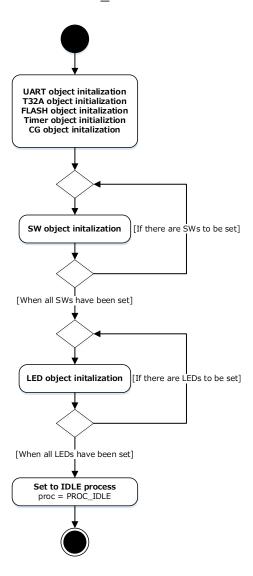


7.4. rewrite_user_program



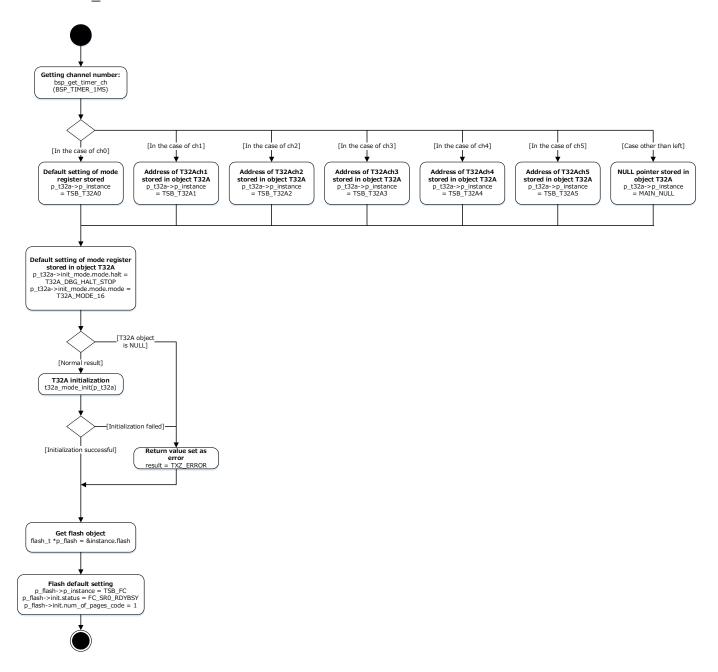


7.5. variable_initalize



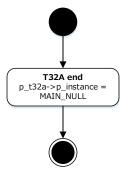


7.6. driver_initialize



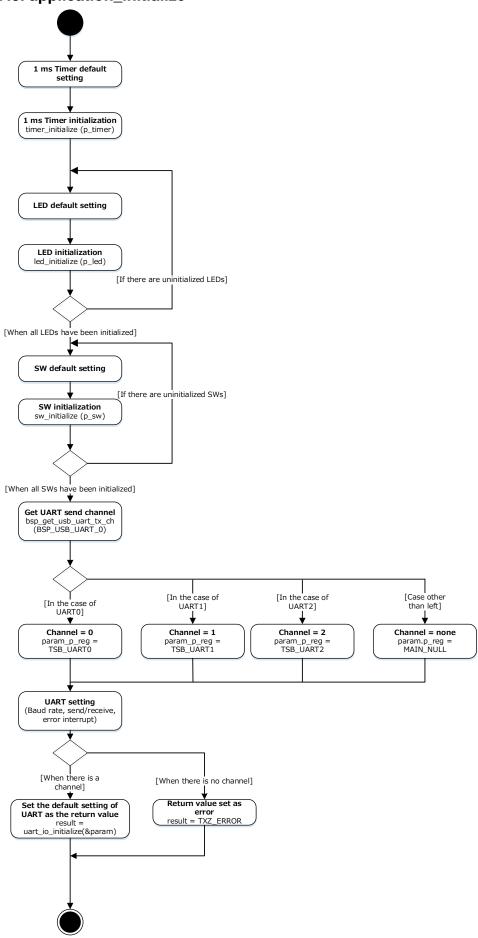


7.7. driver_finalize



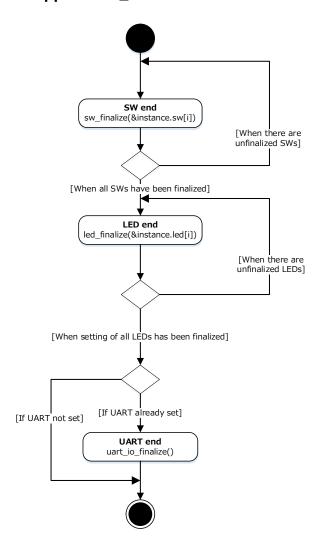


7.8. application_initialize



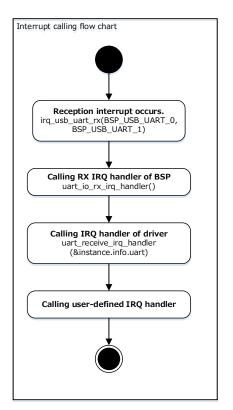


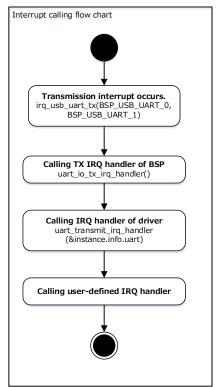
7.9. application_finalize

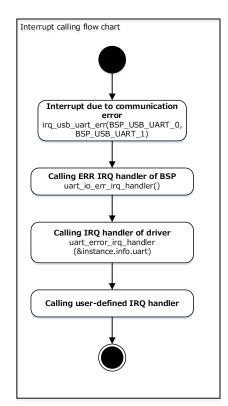


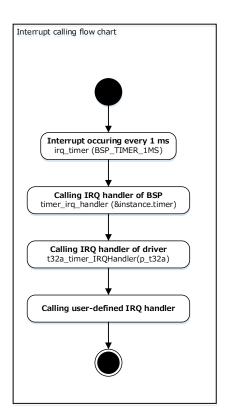


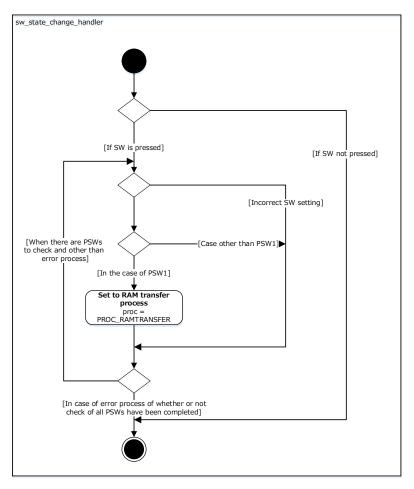
7.10. Interrupt



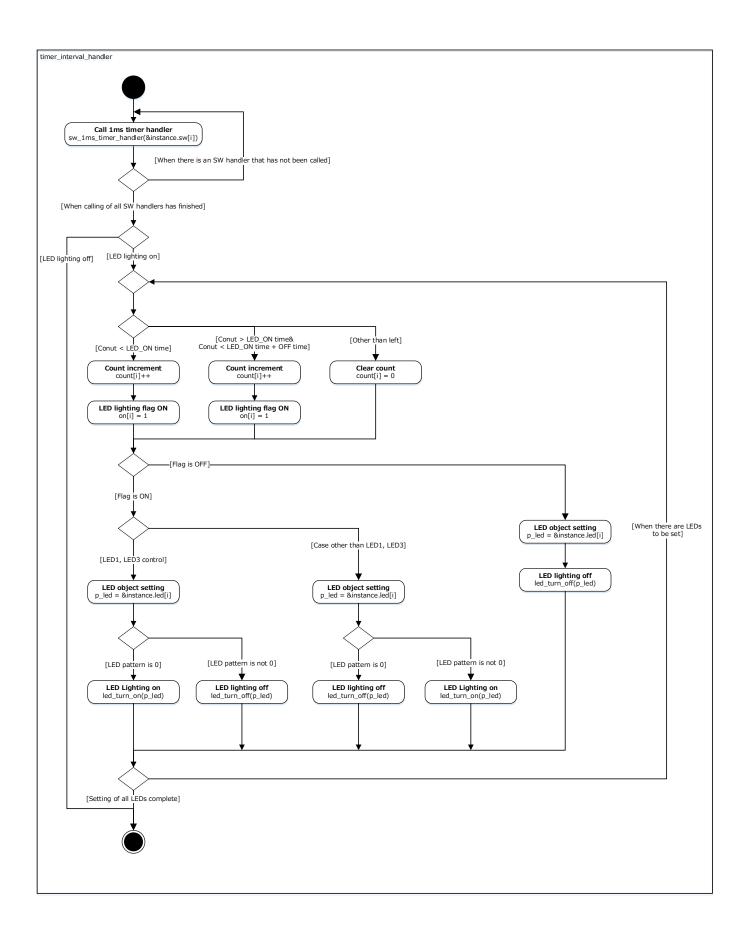














8. Revision History

Revision	Date	Description
1.0	2023-10-16	First release
1.1	2024-07-16	Correction to "6.3 Interrupts to Use" and "7. Activity Diagram main"



RESTRICTIONS ON PRODUCT USE

Toshiba Corporation and its subsidiaries and affiliates are collectively referred to as "TOSHIBA". Hardware, software and systems described in this document are collectively referred to as "Product".

- . TOSHIBA reserves the right to make changes to the information in this document and related Product without notice.
- This document and any information herein may not be reproduced without prior written permission from TOSHIBA. Even with TOSHIBA's written permission, reproduction is permissible only if reproduction is without alteration/omission.
- Though TOSHIBA works continually to improve Product's quality and reliability, Product can malfunction or fail. Customers are responsible for complying with safety standards and for providing adequate designs and safeguards for their hardware, software and systems which minimize risk and avoid situations in which a malfunction or failure of Product could cause loss of human life, bodily injury or damage to property, including data loss or corruption. Before customers use the Product, create designs including the Product, or incorporate the Product into their own applications, customers must also refer to and comply with (a) the latest versions of all relevant TOSHIBA information, including without limitation, this document, the specifications, the data sheets and application notes for Product and the precautions and conditions set forth in the "TOSHIBA Semiconductor Reliability Handbook" and (b) the instructions for the application with which the Product will be used with or for. Customers are solely responsible for all aspects of their own product design or applications, including but not limited to (a) determining the appropriateness of the use of this Product in such design or applications; (b) evaluating and determining the applicability of any information contained in this document, or in charts, diagrams, programs, algorithms, sample application circuits, or any other referenced documents; and (c) validating all operating parameters for such designs and applications. TOSHIBA ASSUMES NO LIABILITY FOR CUSTOMERS' PRODUCT DESIGN OR APPLICATIONS.
- PRODUCT IS NEITHER INTENDED NOR WARRANTED FOR USE IN EQUIPMENTS OR SYSTEMS THAT REQUIRE EXTRAORDINARILY HIGH LEVELS OF QUALITY AND/OR RELIABILITY, AND/OR A MALFUNCTION OR FAILURE OF WHICH MAY CAUSE LOSS OF HUMAN LIFE, BODILY INJURY, SERIOUS PROPERTY DAMAGE AND/OR SERIOUS PUBLIC IMPACT ("UNINTENDED USE"). Except for specific applications as expressly stated in this document, Unintended Use includes, without limitation, equipment used in nuclear facilities, equipment used in the aerospace industry, lifesaving and/or life supporting medical equipment, equipment used for automobiles, trains, ships and other transportation, traffic signaling equipment, equipment used to control combustions or explosions, safety devices, elevators and escalators, and devices related to power plant. IF YOU USE PRODUCT FOR UNINTENDED USE, TOSHIBA ASSUMES NO LIABILITY FOR PRODUCT. For details, please contact your TOSHIBA sales representative or contact us via our website.
- Do not disassemble, analyze, reverse-engineer, alter, modify, translate or copy Product, whether in whole or in part.
- Product shall not be used for or incorporated into any products or systems whose manufacture, use, or sale is prohibited under any applicable laws or regulations.
- The information contained herein is presented only as guidance for Product use. No responsibility is assumed by TOSHIBA for any infringement of patents or any other intellectual property rights of third parties that may result from the use of Product. No license to any intellectual property right is granted by this document, whether express or implied, by estoppel or otherwise.
- ABSENT A WRITTEN SIGNED AGREEMENT, EXCEPT AS PROVIDED IN THE RELEVANT TERMS AND CONDITIONS OF SALE FOR PRODUCT, AND TO THE MAXIMUM EXTENT ALLOWABLE BY LAW, TOSHIBA (1) ASSUMES NO LIABILITY WHATSOEVER, INCLUDING WITHOUT LIMITATION, INDIRECT, CONSEQUENTIAL, SPECIAL, OR INCIDENTAL DAMAGES OR LOSS, INCLUDING WITHOUT LIMITATION, LOSS OF PROFITS, LOSS OF OPPORTUNITIES, BUSINESS INTERRUPTION AND LOSS OF DATA, AND (2) DISCLAIMS ANY AND ALL EXPRESS OR IMPLIED WARRANTIES AND CONDITIONS RELATED TO SALE, USE OF PRODUCT, OR INFORMATION, INCLUDING WARRANTIES OR CONDITIONS OF MERCHANTABILITY, FITNESS FOR A PARTICULAR PURPOSE, ACCURACY OF INFORMATION, OR NONINFRINGEMENT.
- Do not use or otherwise make available Product or related software or technology for any military purposes, including without limitation, for the design, development, use, stockpiling or manufacturing of nuclear, chemical, or biological weapons or missile technology products (mass destruction weapons). Product and related software and technology may be controlled under the applicable export laws and regulations including, without limitation, the Japanese Foreign Exchange and Foreign Trade Law and the U.S. Export Administration Regulations. Export and re-export of Product or related software or technology are strictly prohibited except in compliance with all applicable export laws and regulations.
- Please contact your TOSHIBA sales representative for details as to environmental matters such as the RoHS compatibility of Product. Please use Product in compliance with all applicable laws and regulations that regulate the inclusion or use of controlled substances, including without limitation, the EU RoHS Directive. TOSHIBA ASSUMES NO LIABILITY FOR DAMAGES OR LOSSES OCCURRING AS A RESULT OF NONCOMPLIANCE WITH APPLICABLE LAWS AND REGULATIONS.

Toshiba Electronic Devices & Storage Corporation

https://toshiba.semicon-storage.com/

© 2023-2024 2024-07-16 Toshiba Electronic Devices & Storage Corporation 20 / 20