

> MD04ABAXXXV SERIES SPECIALITY SURVEILLANCE HDD

Toshiba's MD04ABA-V series of low spin surveillance HDD deliver up to 5 TB^[1] of storage capacity and support for up to 32 high definition cameras. The MD04ABA-V is designed for demanding 24x7 surveillance environments. For great reliability and scalability in RAID and multi-HDD environments, the MD04ABA-V uses RV sensors to compensate for rotational vibration. The large capacities and great performance of Toshiba's MD04ABA-V series HDDs enable storage of high resolution camera feeds and support for long data retention periods.



KEY FEATURES

- Up to 5 TB of Data Storage Capacity for High Resolution Camera Feeds
- Support for up to 32^[2] Cameras High-Definition Streams
- Rotational Vibration (RV) Sensors for Great Scalability and Good Performance
- MTTF^[3] of 1,000,000 hours
- 24x7^[4] Operation
- 128 MiB^[5] Buffer/Cache for Good Streaming Performance
- Low-Spin Design For Great Energy Efficiency

> APPLICATIONS

- Surveillance Network Video Recorders (sNVR)
- Surveillance Digital Video Recorders (sDVR)
- Hybrid sDVR (analog and IP)
- RAID Storage Arrays for Surveillance

> SPECIFICATIONS (TABLE 1)

Model Number		MD04ABA500V	MD04ABA400V	
Interface		SATA-2.6/3.0 (1.5 Gbit/s, 3.0 Gbit/s, 6.0 Gbit/s)		
Formatted Capac	city	5 TB	4 TB	
	Interface Speed	6.0 Gbi	t/s Max.	
	Rotation Speed	Low spin		
Performance	Average Latency Time	5.56 ms		
	Buffer Size	128 MiB		
Logical Data Block Length	MD04ABAxxxV	HOST: 512 B,	DISK: 4,096 B	
Supply Voltage	Allowable Voltage	12 V + 10 %	/5V +5% ^[6]	
Power	Read / Write	7.5	5 W	
Consumption	Low Power Idle	3.5	5 W	
Acoustics (Sound Power)	Ready	26	dB	



ENVIRONMENTAL LIMITS

	Item	Specification
	Operating ^[7]	0 °C to 70 °C
Temperature	Non-Operating	- 40 °C to 70 °C
	Gradient	20 °C/h or less
I I	Operating	5 % to 90 % R.H. (No condensation)
Humidity	Non-Operating	5 % to 95 % R.H. (No condensation)
Charle	Operating	686 m/s ² {70 G} (2 ms duration)
Shock	Non-Operating	2,940 m/s ² {300 G} (2 ms duration)
Vibration	Operating	7.35 m/s 2 {0.75 G} (5 to 300Hz) 2.45 m/s 2 {0.25 G} (300 to 500Hz)
	Non-Operating	49 m/s ² {5 G} (5 to 500Hz)
۸ ایدند، حا م	Operating	- 305 m to +3,048 m {-1,000 to +10,000 feet}
Altitude	Non-Operating	- 305 m to +12,192 m {-1,000 to +40,000 feet}

ENVIRONMENTAL FEATURE

Model Number	MD04ABA500V MD04ABA400V
RoHS ^[8]	Compatible
Halogen free ^[9]]	Yes
Antimony free ^[9]	Yes

- [1] Definition of capacity: Toshiba defines a megabyte (MB) as 1,000,000 bytes, a gigabyte (GB) as 1,000,000,000 bytes and a terabyte (TB) as 1,000,000,000,000 bytes. A computer operating system, however, reports storage capacity using powers of 2 for the definition of 1GB = 230 = 1,073,741,824 bytes and therefore shows less storage capacity. Available storage capacity (including examples of various media files) will vary based on file size, formatting, settings, software and operating system, such as Microsoft Operating System and/or pre-installed software applications, or media content. Actual formatted capacity may vary.
- Number of surveillance cameras support capability is defined by performance simulation with High Definition cameras as 2MiB/s rate.
- MTTF (Mean Time to Failure) is not a guarantee or estimate of product life; it is a statistical value related to mean failure rates for a large number of products which may not accurately reflect actual operation. Actual operating life of the product may be different from the MTTF.
- Cannot be applied for high operating ratio system kind of the business-critical.

 A kibibyte (KiB) means 2¹⁰, or 1,024 bytes, a mebibyte (MiB) means 2²⁰, or 1,048,576 bytes, and a gibibyte (GiB) means 2³⁰, or 1,073,471,824 bytes.

 Make sure the value is not less than -0.3V DC (less than -0.6V, 0.1ms) when turning on or off the power.
- The temperature of the enclosure surface must be kept under 70 °C at any moment.
- Toshiba Semiconductor & Storage Products Company defines "RoHS-Compatible" products as products that either (i) contain no more than a maximum concentration value of 0.1% by weight in Homogeneous Materials for lead, mercury, hexavalent chromium, polybrominated biphenyls (PBBs) and polybrominated diphenyl ethers (PBDEs) and of 0.01% by weight in Homogeneous Materials for cadmium; or (ii) fall within any of the application exemptions set forth in the Annex to the RoHS Directive (Directive 2011/65/EC of the European Parliament and of the Council of 2011 on the restriction of the use of certain hazardous substances in electrical and electronic equipment). "Homogeneous Material" means a material of uniform composition that cannot be mechanically disjointed (meaning separated, in principle, by mechanical actions such as unscrewing, cutting, crushing, grinding and/or abrasive processes) into different materials. Examples of "Homogeneous Materials" would be individual types of plastics, ceramics, glass, metals, alloys, paper, board, resins and coatings.
- [9] Toshiba Semiconductor & Storage Products Company defines halogen-free and antimony-free SSD and HDD products as those meeting all of the following requirements: (a) containing bromine (Br) and chlorine (Cl) at no more than 900 parts per million (ppm) by weight for each element, and containing bromine and chlorine in an aggregate amount not exceeding 1500 ppm by weight; and (b) containing no more than 1000 ppm antimony (Sb) by weight. For the avoidance of doubt, Halogen-Free/Antimony-Free SSD or HDD products may not be entirely free of bromine, chlorine, or antimony, and may contain other element of the halogen family.



> RELIABILITY

Model Number	MD04ABA500V MD04ABA400V
MTTF [10]	1,000,000 hours
AFR (Annual Failure Rate)	0.876 %
Non-recoverable Error Rate	1 error per 10 ¹⁴ bits read
Load / Unload	600,000 times (Max.)
Availability	24 hours/day, 7 days/week
Rated Annual Workload (Total TB Transferred per Year, R/W)	110 TB/year
POH (Power On Hours per Year) ^[11]	8,760 hours

> MODEL NUMBERS

Model Number	Interface	Formatted Capacity	Sector Format
MD04ABA500V	SATA-2.6/3.0	5 TB	512e
MD04ABA400V	SATA-2.6/3.0	4 TB	512e

^[10] MTTF (Mean Time to Failure) is not a guarantee or estimate of product life; it is a statistical value related to mean failure rates for a large number of products which may not accurately reflect actual operation. Actual operating life of the product may be different from the MTTF.
[11] POH: 24 hours/day, 7 days/week, average HDA surface temperature: 40°C or less, for normal surveillance usage.



> SAFETY / EMI STANDARDS

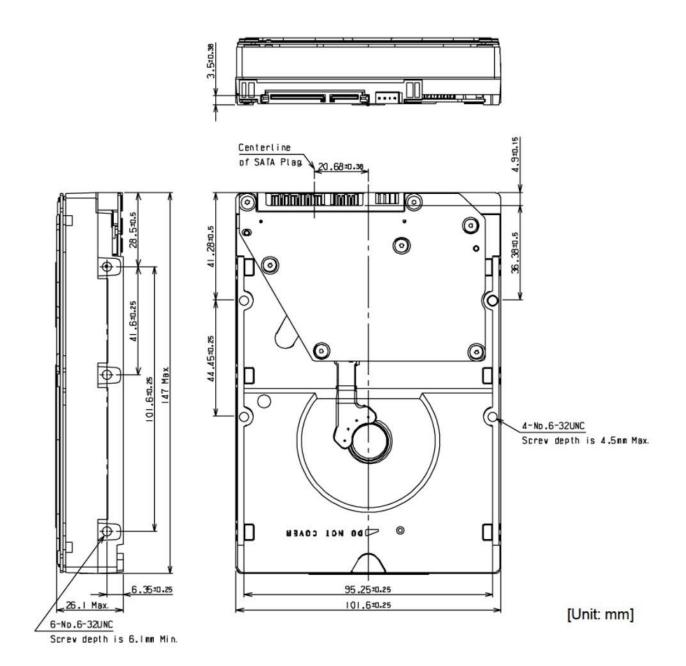
Title	Description	Region
UL (Underwriters Laboratories)	UL 60950-1	USA
CSA (Canadian Standard Association)	CAN/CSA-C22.2 No.60950-1	Canada
TÜV (Technischer Überwachungs Verein)	EN 60950-1	Germany
BSMI (Bureau of Standards, Metrology and Inspection)	CNS 13438 (CISPR Pub. 22 Class B):D33003	Taiwan
MSIP (Ministry of Science, ICT & Future Planning)	電磁波障害防止基準 KN22, KN24 (CISPR Pub. 22 Class B) (Note)	Korea
ACMA (Australian Communications and Media Authority)	AS/NZS CISPR22	Australia

(Note) Marks of KC	MD04ABA500V MD04ABA400V
Made in Japan	1. 기기의 명칭(모델명): MD04ABA500V 2. 인증번호: MSIP-REM-TSD-MD04ABA500V 3. 인증받은 자의 상호: TOSHIBA CORPORATION 4. 제조년일일: 2014-06 5. 제조자 / 제조국가: TOSHIBA CORPORATION / 일본
Made in Philippines	1. 기기의 명칭(모델명): MD04ABA500V 2. 인증번호: MSIP-REM-TSD-MD04ABA500V 3. 인증받은 자의 상호: TOSHIBA CORPORATION 4. 제조년열일: 2014-06 5. 제조자 / 제조국가: TOSHIBA CORPORATION / 필리핀



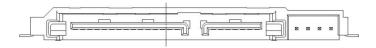
MECHANICAL SPECIFICATIONS

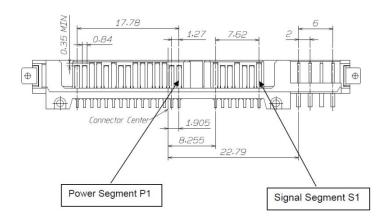
Model Number	MD04ABA500V MD04ABA400V
Width	101.6 mm ±0.25 mm
Height	26.1 mm Max.
Length	147 mm Max.
Weight	720 g Max.





> INTERFACE CONNECTOR







	In	terface Connector (SATA Plug)	Signal Allocation: CN1
	S1	GND	2 nd Mate
	S2	A+	Differential Pair A from PHY
	S3	A-	
Signal Segment	S4	GND	2 nd Mate
Cogmont	S5	B-	Differential Pair B from PHY
	S6	B+	
	S7	GND	2 nd Mate
		Signal Segment	"L"
	Central Connector Polarizer		
		Power Segment	- "L"
	P1	V33	3.3 V Power (Unused)
	P2	V33	3.3 V Power (Unused)
	P3	V33	3.3 V Power Pre-Charge 2 nd Mate (Unused)
	P4	GND	1 st Mate
	P5	GND	2 nd Mate
	P6	GND	2 nd Mate
	P7	V5	5 V Power Pre-Charge 2 nd Mate
Power	P8	V5	5 V Power
Segment	P9	V5	5 V Power
	P10	GND	2 nd Mate
	P11 ^[12]	Spin/ ACT	-Staggered Spin-up Mode Detect (Input) -Activity LED Drive (Output)
	P12	GND	1 st Mate
	P13	V12	12 V Power Pre-Charge 2 nd Mate
	P14	V12	12 V Power
	P15	V12	12 V Power

Power Segment Key

[12] Notice: This drive uses 5V and 12V power. 3.3V power is not used.
HDA (Head Disk Assembly) and DC ground (ground pins on interface) are connected electrically each other..



> COMMAND TABLE (Part 1)

Op-Code	Command Name	
E5h/98h	CHECK POWER MODE	
B1h	DEVICE CONFIGURATION	
92h	DOWNLOAD MICROCODE	
90h	EXECUTE DIAGNOSTICS	
E7h	FLUSH CACHE	
EAh	FLUSH CACHE EXT	
ECh	IDENTIFY DEVICE	
E3h/97h	IDLE	
E1h/95h	IDLE IMMEDIATE	
91h	INITIALIZE DEVICE PARAMETERS	
00h	NOP	
E4h	READ BUFFER	
C8h	READ DMA	
25h	READ DMA EXT	
60h	READ FPDMA QUEUED	
2Fh	READ LOG EXT	
47h	READ LOG DMA EXT	
C4h	READ MULTIPLE	
29h	READ MULTIPLE EXT	
F8h	READ NATIVE MAX ADDRESS	
27h	READ NATIVE MAX ADDRESS EXT	
20h	READ SECTOR(S)	
24h	READ SECTOR(S) EXT	
40h	READ VERIFY SECTOR(S)	
42h	READ VERIFY SECTOR(S) EXT	



> COMMAND TABLE (Part 2)

Op-Code	Command Name
1xh	RECALIBRATE
F1h	SECURITY SET PASSWORD
F2h	SECURITY UNLOCK
F3h	SECURITY ERASE PREPARE
F4h	SECURITY ERASE UNIT
F5h	SECURITY FREEZE LOCK
F6h	SECURITY DISABLE PASSWORD
7xh	SEEK
EFh	SET FEATURES
F9h	SET MAX
37h	SET MAX ADDRESS EXT
C6h	SET MULTIPLE MODE
E6h/99h	SLEEP
B0h	SMART Function Set
E2h/96h	STANDBY
E0h/94h	STANDBY IMMEDIATE
E8h	WRITE BUFFER
CAh	WRITE DMA
35h	WRITE DMA EXT
3Dh	WRITE DMA FUA EXT
61h	WRITE FPDMA QUEUED
3Fh	WRITE LOG EXT
57h	WRITE LOG DMA EXT
C5h	WRITE MULTIPLE
39h	WRITE MULTIPLE EXT
CEh	WRITE MULTIPLE FUA EXT
30h	WRITE SECTOR(S)
34h	WRITE SECTOR(S) EXT
45h	WRITE UNCORRECTABLE EXT
3Ch	WRITE VERIFY



RESTRICTIONS ON PRODUCT USE

- Toshiba Corporation, and its subsidiaries and affiliates (collectively "TOSHIBA"), reserve the right to make changes to the information in this document, and related hardware, software and systems (collectively "Product") without notice.
- This document and any information herein may not be reproduced without prior written permission from TOSHIBA. Even with TOSHIBA's written permission, reproduction is permissible only if reproduction is without alteration/omission.
- Though TOSHIBA works continually to improve Product's quality and reliability, Product can malfunction or fail. Customers are responsible for complying with safety standards and for providing adequate designs and safeguards for their hardware, software and systems which minimize risk and avoid situations in which a malfunction or failure of Product could cause loss of human life, bodily injury or damage to property, including data loss or corruption. Before customers use the Product, create designs including the Product, or incorporate the Product into their own applications, customers must also refer to and comply with (a) the latest versions of all relevant TOSHIBA information, including without limitation, this document, the specifications, the data sheets and application notes for Product and the precautions and conditions set forth in the "TOSHIBA Semiconductor Reliability Handbook" and (b) the instructions for the application with which the Product will be used with or for. Customers are solely responsible for all aspects of their own product design or applications, including but not limited to (a) determining the appropriateness of the use of this Product in such design or applications; (b) evaluating and determining the applicability of any information contained in this document, or in charts, diagrams, programs, algorithms, sample application circuits, or any other referenced documents; and (c) validating all operating parameters for such designs and applications. TOSHIBA ASSUMES NO LIABILITY FOR CUSTOMERS' PRODUCT DESIGN OR APPLICATIONS.
- PRODUCT IS NEITHER INTENDED NOR WARRANTED FOR USE IN EQUIPMENTS OR SYSTEMS THAT REQUIRE EXTRAORDINARILY
 HIGH LEVELS OF QUALITY AND/OR RELIABILITY, AND/OR A MALFUNCTION OR FAILURE OF WHICH MAY CAUSE LOSS OF HUMAN
 LIFE, BODILY INJURY, SERIOUS PROPERTY DAMAGE AND/OR SERIOUS PUBLIC IMPACT ("UNINTENDED USE"). Except for specific
 applications as expressly stated in this document, Unintended Use includes, without limitation, equipment used in nuclear facilities, equipment
 used in the aerospace industry, medical equipment, equipment used for automobiles, trains, ships and other transportation, traffic signaling
 equipment, equipment used to control combustions or explosions, safety devices, elevators and escalators, devices related to electric power, and
 equipment used in finance-related fields. IF YOU USE PRODUCT FOR UNINTENDED USE, TOSHIBA ASSUMES NO LIABILITY FOR
 PRODUCT. For details, please contact your TOSHIBA sales representative.
- Do not disassemble, analyze, reverse-engineer, alter, modify, translate or copy Product, whether in whole or in part.
- Product shall not be used for or incorporated into any products or systems whose manufacture, use, or sale is prohibited under any applicable laws or regulations.
- The information contained herein is presented only as guidance for Product use. No responsibility is assumed by TOSHIBA for any infringement
 of patents or any other intellectual property rights of third parties that may result from the use of Product. No license to any intellectual property
 right is granted by this document, whether express or implied, by estoppel or otherwise.
- ABSENT A WRITTEN SIGNED AGREEMENT, EXCEPT AS PROVIDED IN THE RELEVANT TERMS AND CONDITIONS OF SALE FOR
 PRODUCT, AND TO THE MAXIMUM EXTENT ALLOWABLE BY LAW, TOSHIBA (1) ASSUMES NO LIABILITY WHATSOEVER, INCLUDING
 WITHOUT LIMITATION, INDIRECT, CONSEQUENTIAL, SPECIAL, OR INCIDENTAL DAMAGES OR LOSS, INCLUDING WITHOUT
 LIMITATION, LOSS OF PROFITS, LOSS OF OPPORTUNITIES, BUSINESS INTERRUPTION AND LOSS OF DATA, AND (2) DISCLAIMS
 ANY AND ALL EXPRESS OR IMPLIED WARRANTIES AND CONDITIONS RELATED TO SALE, USE OF PRODUCT, OR INFORMATION,
 INCLUDING WARRANTIES OR CONDITIONS OF MERCHANTABILITY, FITNESS FOR A PARTICULAR PURPOSE, ACCURACY OF
 INFORMATION, OR NONINFRINGEMENT.
- Do not use or otherwise make available Product or related software or technology for any military purposes, including without limitation, for the
 design, development, use, stockpiling or manufacturing of nuclear, chemical, or biological weapons or missile technology products (mass
 destruction weapons). Product and related software and technology may be controlled under the applicable export laws and regulations including,
 without limitation, the Japanese Foreign Exchange and Foreign Trade Law and the U.S. Export Administration Regulations. Export and re-export
 of Product or related software or technology are strictly prohibited except in compliance with all applicable export laws and regulations.
- Please contact your TOSHIBA sales representative for details as to environmental matters such as the RoHS compatibility of Product. Please
 use Product in compliance with all applicable laws and regulations that regulate the inclusion or use of controlled substances, including without
 limitation, the EU RoHS Directive. TOSHIBA ASSUMES NO LIABILITY FOR DAMAGES OR LOSSES OCCURRING AS A RESULT OF
 NONCOMPLIANCE WITH APPLICABLE LAWS AND REGULATIONS.